


POWER UNIT QUICK START GUIDE

IMPORTANT


Before operating this equipment, read the full operator's manual by visiting osoelectric.com/support



MAIN COMPONENTS



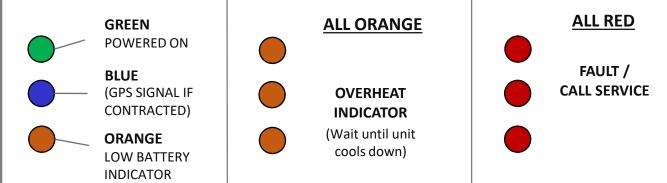
SPEED CONTROL



^{*}When in MAX all 5 GREEN lights will blink

STATUS LIGHTS

TOP DOWN FROM OSO LOGO



BASIC OPERATION

READ AND UNDERSTAND THE OPERATOR'S MANUAL BEFORE USING THIS PRODUCT.

1) Ensure the BATTERY is properly connected. 2) Turn the MAIN SWITCH to the ON position. 3) Choose a SPEED setting (if needed).

IF OVERHEATED, DO NOT DISCONNECT THE BATTERY. KEEPING THE BATTERY CONNECTED WILL ENSURE THE INTERNAL FAN KEEPS RUNNING AND COOLS OFF THE UNIT FASTER.